AEROLITE





INNOVATION AND LUXURY LIVE HERE

Continuing to set the bar in innovation for more than 20 years, Aerolite offers cutting-edge construction coupled with industry-leading features, both inside and out. Elevating the luxury RV experience to unmatched heights, all 2018 floorplans feature stainless-steel appliances, 8 cu. ft. refrigerator, more countertop space, an 82" interior ceiling height, extra USB ports, and a modern residential feel that will have you on the road more than ever before.

Our Industry-Best 3-Year Limited Structural RV Warranty will keep you moving from one adventure to the next with confidence, thanks to an entire extra 2 years of protection.



We take the guessing game out of what is and isn't covered by clearly outlining all the major structural components we back during the first three years.

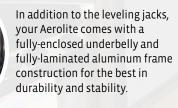
ON-THE-GO LIVING MEETS

Combining the newest RV innovations with conveniences typically only found back home, the Aerolite lineup has once again raised the bar for RV manufacturing everywhere. Choose from one of the many new Aerolite floorplans and you'll find improved connectivity, modern designs, and added storage — all crafted to deliver a memorable outdoor excursion filled with fun, function, and most of all, peace of mind.

RESIDENTIAL COMFORT



No more fiddling with switches and guessing when it comes to the many features found throughout your RV. *Bluetooth connectivity with smart phone



















NIGHTSCAPE

COOL SPRINGS

FRENCH ROAST

AEROLITE



AEROLITE | 174E

Ext. Length: 18' 5" Ext. Height: 10' Average Shipping Weight: 3,188 Sleeps: 4



AEROLITE | 2133RB

Ext. Length: 25' 6" Ext. Height: 11' Average Shipping Weight: 5,290 Sleeps: 4



AEROLITE | 2843BH

Ext. Length: 33'8" Ext. Height: 11'4" Average Shipping Weight: 6,786 Sleeps: 10



AEROLITE | 204ES

Ext. Length: 24'5" Ext. Height: 10' Average Shipping Weight: 4,260 Sleeps: 4



AEROLITE | 2423BH

Ext. Length: 28' 5" Ext. Height: 11' Average Shipping Weight: 5,830 Sleeps: 10



AEROLITE | 2923BH

Ext. Length: 33'8" Ext. Height: 11'4" Average Shipping Weight: 6,834 Sleeps: 10

DISCLAIMER: Product information is as accurate as possible, as of the date of brochure publication. All features, floorplans and specifications in this brochure are subject to change without notice. Please consult Dutchmen's website at www.Dutchmen.com for current product information and specifications. Tow Vehicle Disclaimer. CAUTION: Owners of Dutchmen recreational vehicles are solely responsible for the selection and proper use of tow vehicles. All customers should consult with a motor vehicle manufacturer or their dealer concerning the purchase and use of suitable tow vehicles for Dutchmen products. Dutchmen disclaims any liability or damages suffered as a result of the selection, operation, use or misuse of a tow vehicle. DUTCHMEN'S LIMITED WARRANTY DOES NOT COVER DAMAGE TO THE RECREATIONAL VEHICLE OR THE TOW VEHICLE AS A RESULT OF THE SELECTION, OPERATION, USE OR MISUSE OF THE TOW VEHICLE. REFERENCE DUTCHMEN MANUFACTURING OWNERS MANUAL FOR LIMITED WARRANTY DETAILS.

*Length is defined as the distance from the centerline of hitch pin/coupler to rear bumper of trailer. **Our weights represent how most units are built, inclusive of many commonly-ordered options.

***Fresh water capacity includes water heater capacity.



AEROLITE | 224ES

Ext. Length: 25' 9" Ext. Height: 9' 9" Average Shipping Weight: 4,670 Sleeps: 4



AEROLITE | 2573BH

Ext. Length: 29'8" Ext. Height: 11'4" Average Shipping Weight: 6,700 Sleeps: 8



AEROLITE | 2933RL

Ext. Length: 33'7" Ext. Height: 11'4" Average Shipping Weight: 6,954 Sleeps: 6



AEROLITE | 3153ML

Ext. Length: 35' 9" Ext. Height: 11' 4" Average Shipping Weight: 7,880 Sleeps: 4

		DIMENSIONS			WEIGHTS (LBS.)			TANKS (GALS.)		
SUB-SERIES	FLOORPLAN	*EXTERIOR TRAVEL LENGTH	EXTERIOR WIDTH	EXTERIOR HEIGHT (WITH A/C)	**AVERAGE SHIPPING WEIGHT	DRY HITCH WEIGHT	CARGO CARRYING CAPACITY	***FRESH WATER CAPACITY	GREY WATER CAPACITY	BLACK WATER CAPACITY
Expandable	174E	18', 5"	96"	120"	3,188	320	662	50	39	28
Expandable	204ES	24', 5"	96"	121"	4,260	564	2,340	50	39	28
Expandable	224ES	25', 9"	96"	119"	4,670	626	1,930	50	39	28
Travel Trailer	2133RB	25', 6"	96"	133"	5,290	556	2,310	50	67	28
Travel Trailer	2423BH	28', 5"	96"	133"	5,830	756	1,770	50	39	28
Travel Trailer	2573BH	29', 8"	96"	133"	6,700	982	2,930	50	78	28
Travel Trailer	2843BH	33', 8"	96"	133"	6,786	740	2,894	50	67	28
Travel Trailer	2923BH	33', 8"	96"	133"	6,834	1,018	1,666	50	67	28
Travel Trailer	2933RL	33', 7"	96"	133"	6,954	876	2,726	50	28	28
Travel Trailer	3153ML	35', 9"	96"	139"	7,880	1,096	1,800	50	67	28

PREMIUM PACKAGE —EXTERIOR FEATURES	Power Tongue Jack	Glass Top Three-Burner Range w/21"		
13,500-BTU Ducted A/C	Radial Tires	High Rise Pull Out Kitchen Faucet		
20-lb LP Gas Bottles	Slam Latch Baggage Doors	Jensen Audio Soundbar		
Aluminum Wheels	Solar Prep	LED Lighting Throughout Night Shades Throughout Living Area		
Back Up Camera Prep	Spare Tire and Carrier			
Battery Disconnect	Stabilizer Jacks			
Black Tank Flush	TV Antenna	Porcelain Toilet		
Dark-Tinted Safety Glass Windows	PREMIUM PACKAGE —INTERIOR FEATURES	Shaw Flooring		
Triple Entry Steps	6-GAL Gas/Electric DSI Water Heater	Skylight in Kitchen/Living Room (N/A Stainless-Steel Appliances Microwave Range Hood w/12-Volt Fan/Light Tri-Fold Deluxe Sofa (Model Specific)		
Easy Lube Axles	60" x 80" Residential Queen Bed			
Entry Assist Handle				
Exterior Shower	8 cu. ft. Refrigerator			
Friction Hinge Entry Door	82" Interior Height			
Gelcoat Fiberglass Sidewalls	Bath Skylight			
LP Gas Quick Disconnect	Bedroom TV Hookup w/LCD Backer	MANDATORY OPTIONS		
(Available on outside Hitch Models)	Bluetooth Stereo	Aerolite Premium Package All Weather Thermal Package Automatic Leveling System Heated and Enclosed Underbelly		
Outside Speakers	Cable/Satellite TV Heekup w/Peester			
Painted Fiberglass Front Cap w/LED Lights	Cable/Satellite TV Hookup w/Booster			
Patio and Hitch Lights	Centralized Utility Panel			
Power Awning w/LED Lights	Acrylic Backsplash w/Backlighting			

lass Top Three-Burner Range w/21" Oven
ligh Rise Pull Out Kitchen Faucet
ensen Audio Soundbar
ED Lighting Throughout
light Shades Throughout Living Area
orcelain Toilet
haw Flooring
kylight in Kitchen/Living Room (N/A 174, 204, 224)
tainless-Steel Appliances
Microwave
ange Hood w/12-Volt Fan/Light
ri-Fold Deluxe Sofa (Model Specific)
MANDATORY OPTIONS
erolite Premium Package
II Weather Thermal Package
utomatic Leveling System

High Definition LED TV
Hybrid Aluminum Entry Steps
N-Command Pro V.1.05 w/Touch Screen
Solid-Surface Kitchen Countertops
EXTERIOR OPTIONS
15,000-BTU A/C IPO 13.5K
2nd 13,500-BTU Non-Ducted Bedroom
A/C (Model Specific)
50-amp Service w/2nd A/C Prep
INTERIOR OPTIONS
Free Standing Dinette and Chairs (Model Specific)
Theatre Seating (Model Specific)














Say goodbye to smoke and mirrors, because what you see with the Astoria is what you get. That includes a glass fireplace, Jensen soundbar, glass top three-burner range with a 21-inch oven, stainless-steel appliances and a 8 cu. ft. refrigerator — all standard. You'll also find camping conveniences, like one-touch automatic leveling and spacious pass-through storage for all your necessities.







ASTORIA | 2513RLF

Ext. Length: 30' Ext. Height: 12' 9" Average Shipping Weight: 7,652 Sleeps: 4



ASTORIA | 2953RLF

Ext. Length: 33' 8" Ext. Height: 12' 8" Average Shipping Weight: 8,954 Sleeps: 6



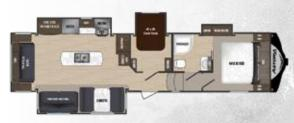
ASTORIA | 3013BHF

Ext. Length: 35' Ext. Height: 12'9" Average Shipping Weight: 8,706 Sleeps: 10



ASTORIA | 3123BHF

Ext. Length: 35'8" Ext. Height: 12'9" Average Shipping Weight: 9,052 Sleeps: 10



ASTORIA | 3273MBF

Ext. Length: 36' 6" Ext. Height: 12' 10" Average Shipping Weight: 9,934 Sleeps: 10

DIMENSIONS			WEIGHTS (LBS.)			TANKS (GALS.)			
FLOORPLAN	EXTERIOR TRAVEL LENGTH	EXTERIOR WIDTH	HEIGHT (WITH A/C)	AVERAGE SHIPPING WEIGHT	DRY HITCH WEIGHT	CARGO CARRYING CAPACITY	***FRESH WATER CAPACITY	GREY WATER CAPACITY	BLACK WATER CAPACITY
2513RLF	30'	96"	155"	7,652	1,434	2,298	50	39	39
2953RLF	33' 8"	96"	154"	8,954	1,714	3,046	50	67	39
3013BHF	35'	96"	155"	8,706	1,682	2,894	50	78	67
3123BHF	35', 8"	96"	154"	9,052	1,680	2,948	50	67	67
3273MBF	36' 6"	96"	TBD	9,934	TBD	2,306	50	67	39

^{*}Length is defined as the distance from the centerline of hitch pin/coupler to rear bumper of trailer.

^{***}Fresh water capacity includes water heater capacity.

PREMIUM	PACKAGE —
EXTERIOR	FEATURES

13,500-BTU Ducted A/C

30-lb LP Gas Bottles
Battery Disconnect

Dark Tinted Safety Glass Windows

Easy Lube Axles

Friction Hinge Entry Door

Large Entry Assist Handle

LP Quick Disconnect (Available On Outside Kitchen Models)

Magnetic Baggage Door Catches

Outside Shower Port

Outside Speakers

Painted Fiberglass Front

Cap w/LED Lights

Patio and Hitch Lights

Power Awning w/LED Lights

Power Landing Gear

Slam Latch Baggage Doors

Spare Tire Carrier

TV Antenna

Aluminum Wheels

Back Up Camera Prep

Black Tank Flush

Fiberglass Exterior

Solar Prep

PREMIUM PACKAGE — INTERIOR FEATURES

6-GAL Gas/Electric DSI Water Heater

8 cu. ft. Refrigerator

60" x 80" Residential Mattress

35K-BTU Furnace

Bath Skylight

Bedroom TV Hookup

Bluetooth Stereo

Cable/Satellite TV

Hookup w/Booster

Centralized Utility Panel

Acrylic Backsplash w/Backlighting

Glass Top Three-Burner

Range Top w/21" Oven

High-Rise Kitchen Faucet w/Sprayer

Jensen Audio Soundbar

LED Lighting Throughout

Microwave

Night Shades Throughout

Living Area

Porcelain Toilet

Range Hood w/12-Volt Fan/Light

Skylight in Kitchen/Living Room
Stainless-Steel Appliances

Tri Fold Deluxe Sofa

Maxx Air Fan

MANDATORY OPTIONS

Premium Package

All Weather Thermal Package

50-amp Service w/2nd A/C Prep

Automatic Leveling System

Glass Fireplace

High Definition LED TV

Hybrid Aluminum Entry Steps

iN-Command Pro V1.05

w/Touch Screen

Solid-Surface Countertops

Theatre Seating (Model Specific)

EXTERIOR OPTIONS

15,000-BTU A/C IPO 13.5K

2nd A/C - 13.5-BTU Non-Ducted A/C

INTERIOR OPTIONS

Free Standing Dinette and Chairs (Model Specific)

CODES AND SEALS

CSA Construction and Seal

State Seal





THE INDUSTRY'S BEST WARRANTY

Every Dutchmen RV comes with our all-new 3-year limited structural warranty. That means Dutchmen owners can expect an entire extra year of protection and peace of mind during their on and off-road adventures.

MORE STANDARD FEATURES MORE VALUE

Dutchmen RVs turn more heads on the lot and in the campground than any other. Why? While other manufacturers offer features as options, Dutchmen tends to make those same features standard. Call it "bang for the buck," "more for your money," or simply "more value." We've built a reputation for bringing RV owners more standard features for less money for more than 25 years ... and it's a reputation we plan to keep.

At Dutchmen, quality is our standard. **Every single Dutchmen RV off the line receives its own pre-delivery inspection**. Typically, competitors perform only random inspections, meaning you won't find this commitment to quality anywhere else.





More than 300 Dutchmen dealers across North America and our industry-leading service center in Goshen, Indiana, combine for your peace of mind before, during and after the sale. Rest assured no matter where your travels take you, the best-resourced RV manufacturing company in the world is behind you all the way.

PO BOX 2000 • 2164 Caragana Court Goshen, Indiana 46527 Sales: 574.537.0600 www.dutchmen.com To check for recent updates to floorplans and specifications.

Scan this QR CODE with your favorite QR Reader application.



www.dutchmen.com

Visit us online to see all of the Dutchmen brands, innovative models and spacious floorplans.

.....



From giving advice to servicing products, we consider our loyal dealers the best resource for learning about Dutchmen products.

TRI-HM0117-24K

DISCLAIMER: Product information is as accurate as possible as of the brochure publication date. All features, floorplans and specifications in this brochure are subject to change without notice. Please consult Dutchmen's website at www.Dutchmen.com for current product information and specifications. Tow Vehicle Disclaimer. **CAUTION:** Owners of Dutchmen recreational vehicles are solely responsible for the selection and proper use of tow vehicles. All customers should consult with a motor vehicle manufacturer or their dealer concerning the purchase and use of suitable tow vehicles for Dutchmen products. Dutchmen disclaims any liability or damages suffered as a result of the selection, operation, use or misuse of a tow vehicle. DUTCHMEN'S LIMITED WARRANTY DOES NOT COVER DAMAGE TO THE RECREATIONAL VEHICLE OR THE TOW VEHICLE AS A RESULT OF THE SELECTION, OPERATION, USE OR MISUSE OF THE TOW VEHICLE. REFERENCE DUTCHMEN MANUFACTURING OWNERS MANUAL FOR LIMITED WARRANTY DETAILS.

^{**}Our weights represent how most units are built, inclusive of many commonly-ordered options.